

Dear Candidate, Greetings from NMIMS!

Kindly follow the below steps to complete the admission process:

1. Click on the link below to check your results:

https://nmims.secure.force.com/NMIMS_NPAT_Application_Login Use your Registration No. and DOB (DD/MM/YYYY)

2. Acceptance of offer:

If selected, confirm your acceptance of the offer by clicking on "Accept offer".

3. Download offer letter:

Click on "Download" to download the offer letter. Use the link in the letter to get your admission form.

4. Submission of the Admission form:

Fill and upload all the required documents within the specified date. We will take 48-72 hours to verify the documents.

5. Verification of Document:

Once the verification is completed, you will receive a fee payment notice on your registered email id. The notice will contain the details of both the amount to be paid and the appropriate mode of payment. Kindly complete the payment by as per the offer letter. For any further queries, go to https://nmims.secure.force.com/WebToCase

Best Wishes!

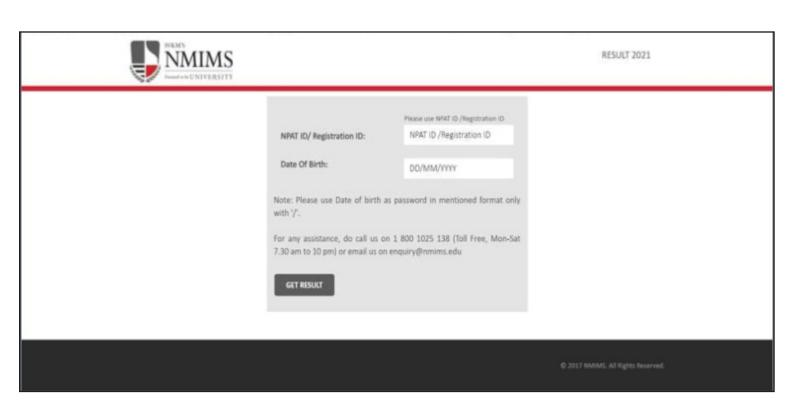
Regards, NMIMS



Dear Candidate,

For your convenience, please find below the steps to follow when accepting the offer, uploading the documents and submitting the form:

Click on the link https://nmims.secure.force.com/NMIMS_NPAT_Application_Login Enter your Registration Number and DOB.

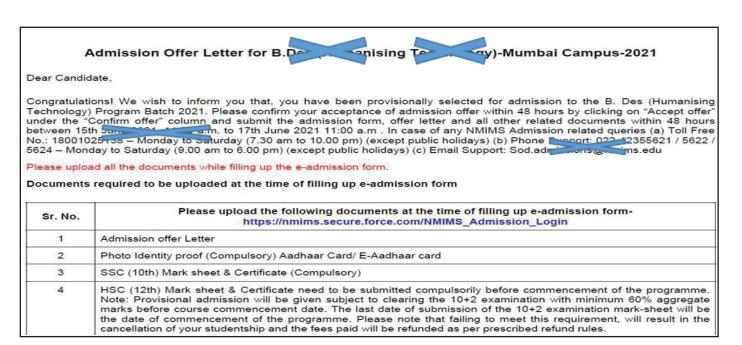




1. Click on 'Accept Offer' and then click on the 'Download' button to get the admission offer letter.

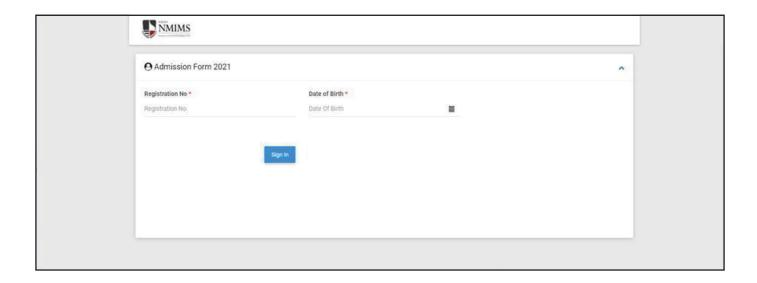


2. The admission offer letter will contain the link for the list of documents that need to be uploaded. Please take note of the last date for submission of the admission form.

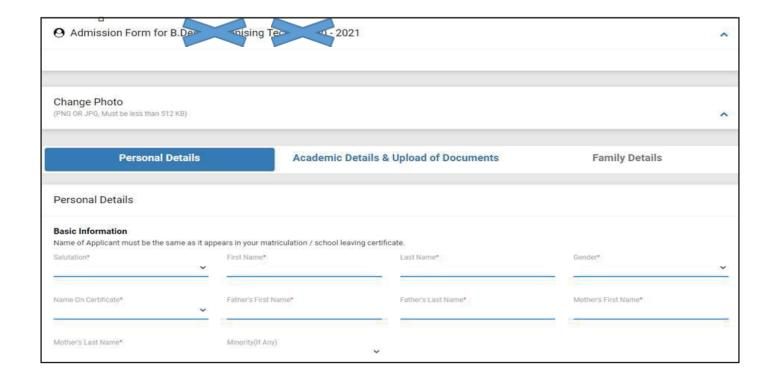




3. Click on the link. Enter your credentials and sign in to get your admission form.

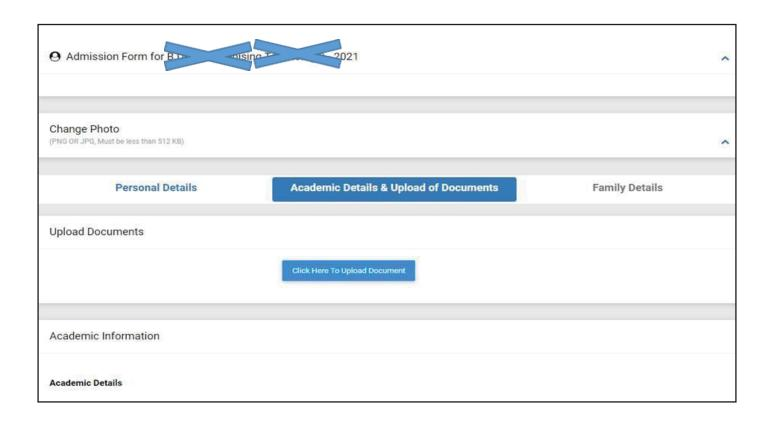


4. First page of the admission form- Please fill in the details and save.

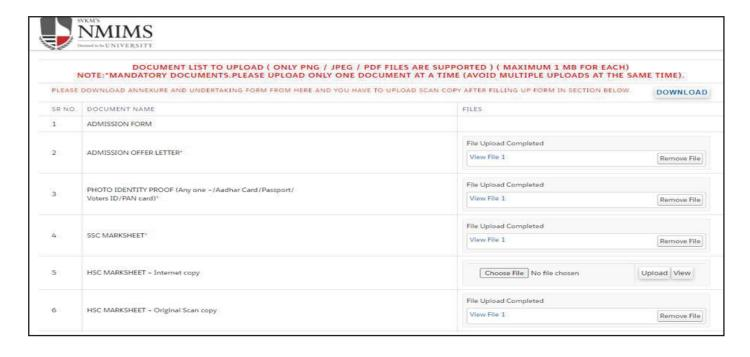




5. Second page of the admission form. - Please fill in the details and save.

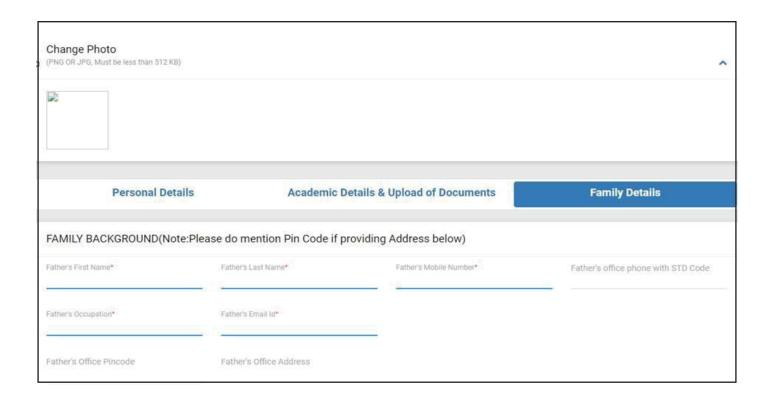


6. Under the Academic details tab, you will find the tab to upload the documents. The appropriate format for Annexure/ undertaking/ declaration/ medical fitness certificate can be download as shown below:

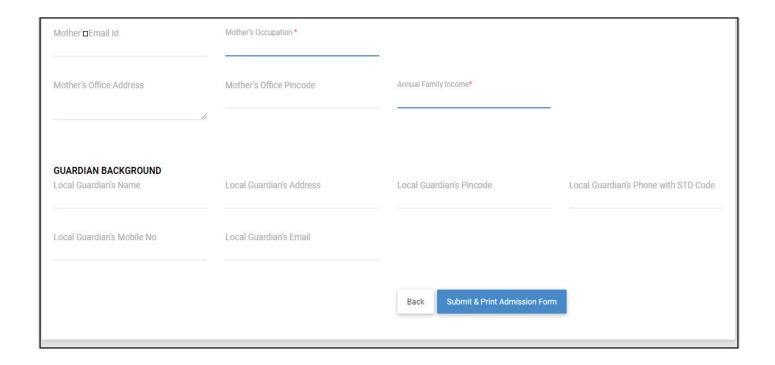




7. Third page of the admission form - Please fill in the details and save.

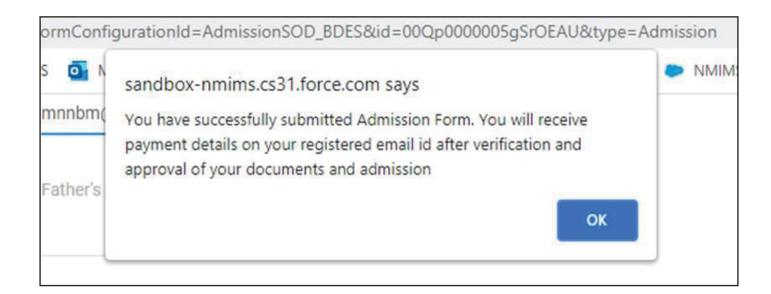


8. Finally, submit the form. Keep the saved copy with you.





- 9. On successful submission, you will get the message as below.
- 10. The payment notice with RTGS/NEFT details will be mailed to your registered email id 48 72 hours after you submit the admission form.



Regards, NMIMS